

MADE IN ENGLAND

LUXURY BRITISH HARDWARE







OUR STORY

Turnstyle Designs was established in 1992, at a time when door hardware was considered to be primarily functional and lacked any real innovation. Turnstyle Designs was created with a vision to shake up the market and introduce innovative design, processes and new materials.

30 years on, Turnstyle Designs is considered one of the foremost producers of luxury, design led, door hardware in the world, supplying some of the most prestigious and interesting building and superyacht projects in over 46 countries throughout the world.

What once started out in a makeshift workshop at the end of the garden, has now become an award winning, renowned global business, operating out of purpose built factory and offices, in beautiful North Devon, England.





- The company is still privately owned by Steve and Christina Roberts, with succession plans for the next generation in place, Turnstyle is able to look long term with its planning and development.
- We are extremely proud of our long standing, dedicated crew of staff, manufacturing our products with a blend of craftsmanship and engineering to the very highest of standards and our sales and support team who pride themselves on offering outstanding service.







MEET THE MAKERS



We love a challenge, either producing our own new designs or responding to client requests, there is never a dull day in our R and D department. Working out how to incorporate new materials or processes that both look fantastic whilst also being fully functional and durable is one of our main strengths. Be it casting new blends of composites, metal finishing techniques, intricate leather work or any other myriad of opportunities, we will find a solution and hone it until it is perfected.





From the design collaboration of Steve and Christina Roberts, to our development department who fine tune, research and test, we ensure sustainablility is engineered into all our products from the outset.

Our teams of leather workers, metal finishers, engineers, assemblers, pickers and packers all work closely together to ensure every product is checked at each stage of production, ensuring that our final QA has very little to do.

Guaranteed Quality

Every handle passes through at least eight pairs of hands before its final quality inspection. However, if by any chance you do have a problem or find fault with one of our handles, we have a no quibble returns policy. We don't put a limit on our guarantee, if the handle has been cleaned and used as instructed and it fails, we will repair or replace it.

Find us on social media to learn more about our manufacturing, products and processes.







CONTENTS

Wire Amalfine™

96 - 99

4 - 5	OUR STORY	102 - 103	
6 - 7	TURNSTYLE TIME LINE	104 - 107	
8 - 9	MEET THE MAKERS	108 - 109	
12 - 13	SUSTAINABILITY	110 - 115	
14 - 15	OUR MATERIALS	116 - 117	
16 - 17	OUR FINISHES	120 - 123	Ba
		126 - 129	
18 - 21	HAMMERED BRASS	130 - 131	
22 - 25	Square Hammered	132 - 133	
26 - 31	Barrel Hammered	134 - 135	
32 - 33	Tube Hammered	136 - 137	
34 - 37	SOLID BRASS	138 - 139	сι
38 - 39	Square Solid	140 - 143	
40 - 45	Barrel Solid	144 - 145	
46 - 47	Flush Pulls	146 - 147	
48 - 49	Tube Solid	150 - 153	
50 - 51	Flute Solid	154 - 155	
52 - 53	Complimentary Hardware	156 - 157	
54 - 57	AMALFINE™	158 - 159	
58 - 65	Shagreen Amalfine™		
66 - 67	Hickory Amalfine™		
68 - 71	Bamboo Amalfine™		
72 - 77	Faceted Amalfine™		
78 - 81	Labyrinth Amalfine™		
82 - 87	Woven Amalfine™		
88 - 91	Rough Cut Amalfine™		
92 - 93	Norton Amalfine™		

Flute Amalfine[™] Barrel Amalfine[™] Tube Amalfine[™]

LEATHER

Square Leather

Barrel Leather

Woven Leather

Bonneville Leather

Tube Leather

Leather Flush Pulls

USTOM SOLUTIONS

Made to Measure

Tailor Made

Modify

MARINE

Latching Handles

OUR PARTNERS

Image Credits



SUSTAINABILITY

Sustainability is and always has been a part of the Turnstyle DNA. From the materials and processes we use to how we deal with waste and reducing our carbon footprint. We strive to continually improve how we operate as a manufacturer and a business.

" All the evidence for climate damage is too powerful and present to deny, so we have two choices, do nothing and bury our heads in the sand or act and act now. Businesses, regardless of size all have a responsibility to push sustainability to the front of their agenda, economic and ecological sustainability are intrinsically linked, you cannot be one without doing the other. "

Steve Roberts, MD Turnstyle Designs

Based in the heart of the UNESCO North Devon Biosphere we are fortunate enough to live in one of the worlds most beautiful places, a clear reminder to us how important it is for all of us to live and work responsibly.



Manufacturing

We manufacture everything in the UK keeping our transport impact as low as possible. We only use vegetable tanned Italian bridal leather, sourced from European farms.

Our trademark Amalfine[™] material is also made up of a composite blend, which includes by-products such as marble dust. This is currently mixed with 20% petro chemical resins, we are working to develop and use a Bio resin in the near future. Best of all we make our handles to last, strongly believing that if you buy well, there is only a need to buy once.

All new product design considers materials and energy use as a primary driver. We are introducing innovative green materials and trying to move away from damaging processes and materials such as hexavalent chrome plating.

Factory

We operate from a highly insulated, energy efficient factory and offices, using our own solar PV derived energy to run air source heating in the offices, direct infrared in the factory and lit with low energy LED throughout. We recycle everything where possible, including canteen waste, and have a zero to landfill policy.

Circular Economy

We hate waste and we would always rather repair and reuse than replace, which is why we have a process set up to assess any damage and either send out a repair kit, or have the product returned to the factory for repair. If it is beyond commercial repair, we will break it down and recycle it. We are also setting up a new system to take back our old, unwanted handles, to either repair and re-sell (proceeds going to charity), or break down into components for

Carbon offsetting

We know that this is not the answer and only used as a temporary contribution to our carbon footprint, never the less we measure every part of our carbon output and then treble the cost, to donate to some great carbon sequestration schemes.

Packaging

All our cardboard is made from recycled paper, printed with water based inks. We have removed 99% of single use plastics from our packaging and replaced them with fast and completely biodegradable alternatives. We have a zero to landfill waste policy with virtually everything we use being recycled.

Transportation

We are working hard with all our staff to cut down air-travel, and endeavour to replace as many face to face meetings as we can with online sales and training sessions. Company cars are now fully electric, with E charges at the factory.

Our 'Bike to Work' incentive scheme, pays staf to walk or bike to work offers team members the opportunity to reduce their carbon emissions hile keepinc

% FOR THE

Supporting the fight

As proud members of '1% for the planet', we donate 1.5% our annual turnover to environmental causes and organisations and a further 0.5% to mental health charities.

See our website for full details and links to the charities we support. www.turnstyledesigns.com

THE HIGHEST QUALITY MATERIALS

Brass

Using brass as the base material enables Turnstyle Designs to offer a wide range of beautifully robust plated finishes. Turnstyle Designs also have a number of hand produced 'living finishes' that will develop their own unique character as they age. The majority of parts are machined, but we also use extrusions, forging and die casting in our processes.

Amalfine™

Perfected over the last three decades, Amalfine[™] is a proprietary composite, unique to Turnstyle Designs. Warm to the touch and incredibly detailed, each Amalfine[™] finish runs throughout the grip making them extremely durable and maintenance free. Hand cast with metal cores, each component is put through a laborious three stage process, including hours of finishing to produce a deep, lustrous finish.

Leather

More than 20 years ago, Turnstyle Designs were the first door hardware company to start using leather on their handles and have perfected the art of applying and hand stitching leather door and cabinet hardware. Using a bonding technique and glue that surpasses anything else on the market and ensures longevity and durability. We work with only the finest full grain, vegetable tanned bridle leather to produce an exquisite end product. All our leather comes from a long established Italian tannery using only certified European hides and tanned using historic, natural tanning processes. Faux leather options for flush fitted hardware are also available in a choice of colours. These are exact colour matches to the genuine leather versions and a great solution for any hardware that may be damaged by finger nails when in use.

We also offer custom alternatives made from imitation or faux leather, please contact sales for further details. +44 (0) 1271 325 325 | sales@turnstyledesigns.com



FINISHES

Living finishes

Living finishes are designed to change with time and use. Brass components are polished and then treated in a number of different ways to change the surface, either by accelerated ageing as with the Vintage and Burnished finishes or brushing as with our Satin Brass.

All living finishes are finished with a highly durable wax, which will wear

Brass Living

Polished Brass (PU)

Solid brass, expertly polished to a high sheen, pure and simple with nothing added to allow the natural aging process or keep it polished with any good brass cleaning products. LV-EXT



Vintage Patina (VP)

Hand polished brass base, matt treatment before patinated to a rich dark brown, lightly distressed for highlights. Finished with a durable wax coating. LV-EXT

Fine Antique Brass (FA)

Hand polished brass, lightly patinated and brushed to highlight and contrast. Finished with a durable wax coating. LV-EXT



Satin Brass (TW)

Hand polished , then wire brushed for a golden finish. Wax coated. This finish will darken with age unless kept polished. LV-INT



Hammered Living

Vintage Nickel (VN)

Polished Brass (PU)

Burnished Brass (BH)

Burnished Nickel (NH)

good brass cleaning products. LV-EXT

Nickel plated brass, skilfully patinated by our team of craftsmen, followed by hand distressing and wax polishing. I V-INT

Solid brass, expertly polished, then hammered and polished a

second time to a high sheen, with subtle light refraction. Either

allow the natural aging process or keep it polished with any

For our hammered finishes we use a more gentle technique

to patinate, each piece is hand burnished to break the

surface before being patinated, then subtly distressed,

hand polished and waxed to give a luxurious antique finish,

Polished solid brass, individually hammered, then nickel

plated before being hand burnished, patinated and

distressed to be finished with a wax finish. Eight pairs of

highlighting every hammer blow perfectly. LV- EXT

hands before assembly, QA and packing. LV-INT



Brass living finishes can be used outdoors, but will be subject to the specific atmosphere of the location and change accordingly.

Bright Chrome (BC)

Polished Nickel (PN)

quality nickel polish. PL-INT

Satin Nickel (SN)

finish. PL-EXT

Brass Plated









Our latest addition to our plated finishes, a four step process developed by our highly skilled team of finishers, this is a completely matt black plated finish. Highly durable and practical for interior or exterior use. PL-EXT

Sometimes referred to as Polished Chrome, solid brass

chrome top coat. Easy to maintain and our most durable

base, highly polished, nickel base coat with a durable

Solid brass base, finished with our beautifully subtle

contemporary or traditional interiors. Clean with any

nickel plating, silver with hints of yellow. Superb in

Hammered Plated



Bright Chrome (BC) Solid brass hand polished then individually hammered, before plated with a crisp and bright chrome plating. Highly reflective hammer blow texture that is easy to

maintain and our most durable finish. PL-EXT

Polished Nickel (PN)



As with Chrome, solid brass , polished, hammered and re polished before being finished with our beautifully subtle nickel plating. Superb in contemporary or traditional interiors. Clean with any quality nickel polish. PL- INT

Satin Nickel (SN)



Solid brass, polished, individually hammered a thousand times, and finished with a fantastic, flat satin nickel plating, no brushwork. A superbly versatile finish that will stand the test of time PI -INT

Amalfine™

Warm to the touch, tactile and incredibly detailed, our Amalfine" finishes are also extremely durable and maintenance free. Each design and pattern translates differently according to the finish, see our website to view all designs in all finishes. Please note Amalfine[™] designs are recommended for interior use only.

Amalfine™



Cocoa (CO) Dyed marble composite, plain designs reminiscent of mid century Bakelite.



Black Bronze (BB)

Dyed marble mixed with real bronze, highly polished to bring out the bronze highlights, a rich black that will go well in any interior



Silver Bronze (SB)

leavily loaded cold cast bronze, highly polished and vaxed to produce a rich dark golden finish.

Leather



Tan (TA)

Light, luxurious leather, edged with a soft, natural thread.



Chestnut (CN) A glorious, reddy, nutty brown, full of life and finished with a natural thread.



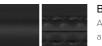
Chocolate (CT)

A rich dark brown, our most popular colour, finished with a dark brown thread.



Slate (GC)

A mid tone grey, growing in popularity, great with our silver plated finishes and edged with a silver grey thread



Black (BL)

A beautiful, subtle sheen, classic leather, finished with a black thread.

White (BW)


White leather, white thread, white edging for a clean and contemporary look.





FINISHES

Amalfine[™]



Alupewt (AP)

A secret blend of composite metals, polished and dyed to bring out the highlights in the more detailed designs such as Shaɑreen



Sand (SA)

Only available with specific designs such as Shagreen, Labyrinth, Hickory and Bullet. Dyed marble, with a dark stain to produce a highly unique finish.



Bone (BN)

Made to order only, and only applicable to non textured designs.

Woven Leather









Tobacco (TC)

A reddish brown mix of woven strands to produce our best selling classic.

Flint Grey (FG)

A beautiful mid grey with a subtle dark smoked undertone.

Whisky (WK)

A light tan mix with dark edging.

Raven Black (RV) Like the bird, a beautiful reflective black sheen, that comes alive as light catches it.

Leather like all natural materials will change with age, according to the situation, exposure to sunlight and usage (or lack of). The more you use it, the better it looks, the oils from your hands feed the leather and create a unique patina. Leather handles should only be used internally. Please see our leather care instructions for maintenance and cleaning.

Colour Variation

Vegetable tanning is an art rather than a science, please allow for slight variations in colour from batch to batch, this is all part of the charm of using such a beautiful and natural material



wn here HS6100 in Bright Chrome











Solid brass, hand polished, then carefully and skilfully hammered blow by blow, meaning that every one of our hammered creations are totally unique. Different hammers are used for different shapes, depending on the requirement, flat or rounded, small or large. We have also patinated our hammered finishes differently to help accentuate the pattern and bring out the highlights.

Fully hammered or part hammered we believe our hammering is the best on the market. Bright plated or subtly antiqued, our range of hammered handles will add a truly luxurious element to any interior.

SQUARE HAMMERED

Precision engineered and beautifully hand finished, our collection of square hammered hardware comes in all our hammered finishes.

Shown here in Burnished Nickel.



HS1526



HS1022




HS5004



HS2233




HS2154





Shown here HS1526 in Bright Chrome





BARREL

HAMMERED

Individually hammered barrel grips set on a simple, contemporary barrel shaft, a great multi-functioning design. Available fully or part hammered, giving two distinctly different effects. Vintage finishes are hand burnished to bring out the very best of its detail.

Shown here in Burnished Nickel



HS1333



HS2037



QH2700



BH3088






HS2017





HS9200







PH7722



PH8100





Barrel Hammered



TUBE HAMMERED

Beautifully hand made and finished to create transitional designs suitable for any interior setting.

Shown in Burnished Nickel.



HF3015



HS1332



HS1686




HF1328
















SOLID BRASS

Shown here S1101 in Vintage Patina




HIGH QUALITY

We use a host of manufacturing processes to produce the very best result for each design and product. These include CNC machining, turning, milling, forging, investment casting and extrusion, all carried out by highly skilled precision engineers, ready to go to our finishing department. We use only the best quality solid brass for all of our production metal work as this is the only material that will allow us to produce such a broad pallet of plated and patinated finishes. We currently produce four stocked plated finishes and five hand patinated "living" finishes as well as many other custom finishes.










SQUARE SOLID

Precision engineered and beautifully hand finished, our collection of square solid brass hardware comes in all our signature solid brass finishes as well as many custom options.

Shown in Polished Brass.





BARREL SOLID

One of our largest collections and most popular designs, machined from solid brass the Barrel is a modern classic, simple, functional and timeless.

Shown in Polished Brass.











BS3088






BS3322



S2017










S2898







Barrel Solid




Shown here Barrel Solid Collection in Matt Black Chrome

FLUSH PULLS

Our Flush hardware range comes in both our signature Solid brass and Leather finishes as well as Faux leather options. With a turn & release set or pull only versions available, we have kept the design simple and timeless.

Shown in Polished Brass.





For further information and to view our collections visit www.turnstyledesigns.com

Shown here S1955 in a range of our solid brass finishes

TUBE SOLID

Classic and traditional design with unique additions, available on our Goose neck or Combination shaft, our Tube Solid collection creates soft edges and curved lines in any interior space. The Tube is also available on our smaller more refined Classic rose for a more traditional interior.

Shown in Polished Brass.





FA



For further information and to view our collections visit www.turnstyledesigns.com

Shown here SF3015 in Vintage Patina

FLUTE SOLID

An elegant, classic design, machined from solid brass and set on either our Goose Neck or Combination shaft and available with our small face fix classic rose, scallop or 52mm round roses. A great transitional design that will work in more traditional or contemporary settings.

Shown in Polished Brass.





For further information and to view our collections visit www.turnstyledesigns.com

COMPLIMENTARY HARDWARE

We produce a comprehensive selection of Escutcheons, Turn and Release sets, Locks, Latches and Hinges as well as many other products to fully complete your projects. A small selection is shown here, please see our website for the full range. Our quality solid brass hardware comes in all our signature finishes to match all our rose profiles, sizes, and combinations.

3

3

3

VN

RH

NH

3

2

Shown in Satin Nickel.








AMALFINETM

wn here P1019 in Silver Bronze with Satin Brass Waxed

55



HOW IT'S MADE

First developed in 1992, Amalfine[™] is a Turnstyle trademarked material, unique to Turnstyle Designs that has been fine-tuned and perfected over the years to represent over a third of our catalogue range as well as being used extensively in our custom production. Each of our stock finishes are made up from a different recipe of materials, including marble, bronze, aluminium, and a selection of dyes, making each of them a solid composite rather than a "finish". Each handle design is hand-poured, in liquid form,

into silicone rubber moulds that will pick up fingerprint detail, steel or brass cores are cast in for additional strength and function. The overall process is labour intensive and takes many hours to perfect, but the outcome is both durable, beautiful and extremely tactile. The detail of the process is a closely guarded secret, perfected by our skilled craftsmen and loved by our customers.









Shown here Shagreen Collection in Alupewt with Satin Nickel

3)

 \mathbf{e}

۲

(*

(*

X

3

۲

SHAGREEN AMALFINETM

One of our best selling designs and a sustainable alternative to real Shagreen (shark or ray skin). This beautifully textured, organic design is hand cast and finished picking up every detail of the original skin it was cast from.

Part of our extensive Shagreen family of products you can firmly complete any interior look with complimentary hardware to match.

Shown in Silver Bronze with Fine Antique Brass.



P1019



D2005



DF2988



B1339




D2584





P6702





P1912



DF2534

P1725



See website for more sizes








For further information and to view our collections visit www.turnstyledesigns.com

Shagreen Amalfine[™]






Shown here is P6702 (Left) and DF2631 (Right) in Sand with Fine Antique Brass Photos courtesy of Mauzart Interiors



Top: Old Hickory Knives Top Right: E3551 Alupewt with Satin Nickel, Lever on Rectangle Back Plate Left: E3700 Alupewt with Fine Antique Brass Bottom Right: E3955 Sand, Black Bronze with Fine Antique Brass







HICKORY AMALFINE™

The Hickory door lever was inspired by the North American hunting knives of the turn of the century, which are still used today, often referred to as "Old Hickory" from the wood that was used for the handles. An incredibly comfortable handle designed with subtle curves to the front and rear. Contemporary and inviting, five beautiful Amalfine $^{\mathbb{M}}$ grip finishes accompanied by our luxury brass.

Shown in Silver Bronze with Fine Antique Brass.





E3700

CO SB PU VN

For further information and to view our collections visit www.turnstyledesigns.com

BAMBOO AMALFINE[™]

A timeless design inspired by one of natures most durable and versatile materials. Cast Amalfine™ grips in two simple shapes, barrel or the tapered tube, looks and feels just like real bamboo but made from our rich palette of Amalfine[™] composites.

Shown in Silver Bronze with Fine Antique Brass.



P2856



D1001



S1421


DF3009



S1041



D1291



For further information and to view our collections visit www.turnstyledesigns.com



P2877

68



See website for more sizes







Bamboo Amalfine[™]

FACETED AMALFINETM

A contemporary design with a nod to the retro. Cast from precision engineered brass masters, Faceted is extremely ergonomic and with a choice of four distinct door levers and a door knob, there is a handle for every occasion. View our website to view the full range in our 36 combinations of finishes.

Shown in Silver Bronze with Fine Antique Brass.







D3280








QA4500






D1811



P6200






P3408




DF1750









DF1858

Faceted Amalfine[™]

	See website for more sizes
250	
250	
770	
50	
50	
77	
002	
P2880	
. 2000	
	and the second second
P2861	





LABYRINTH AMALFINE[™]



A COLLABORATION WITH WINCH DESIGN

Winch Design is an internationally renowned multi-disciplinary design studio specialising in bespoke yacht, aviation and architecture design at the highest level.

We have worked with Winch for over 20 years on numerous marine and land-based projects and when Steve Roberts, Turnstyle's MD, was approached by founder Andrew Winch to discuss working together, it was clear there was strong synergy between the studios.

Steve was looking to collaborate with a company that would be sympathetic to Turnstyle's unique design style, whilst bringing a new direction and originality. Winch Design takes endless inspiration from the natural world, the spirit of which is embodied in Labyrinth. The design is inspired by a mix of complex geometric and organic tones, mimicking the intricate patterns of brain coral, yet the final effect is reminiscent of a maze. This unique design's namesake, Labyrinth, is a bold, strong design with high visual impact.

The door lever, which drove the design process, is large, with a 25mm diameter grip, over hung on a stepped shaft and large 58mm rose. Grips are hand cast and finished in our unique Amalfine[™] composite and available in five beautiful finishes. These are further complimented by nine variations of distinct metal finishes for the brass work. This gives clients a choice of over 45 finish combinations, as well as custom options.

ABOUT WINCH DESIGN

Winch Design is globally recognised as a power-house of bespoke design at the highest possible level and each project is limitlessly creative and unrestricted by preconceptions, tropes or niches. Each commission is entirely bespoke and the design language of each project is built upon the DNA of the client's dreams.

The Winch team create dream homes on land, in the air and at sea for a discreet and elite client base. Over the past 36 years, Winch has designed and delivered iconic projects all over the globe, that are not only timeless, but have altered the trajectory of UHNW design into the future. The team currently stands at an impressive 140 and the company builds momentum and energy with every new commission to cross the line.

Each project is an immaculate realisation of what is possible when the best creative minds come together and are united by a dedication to authentic design language, ambition, and an unfaltering commitment to excellence.











Left: B7005 in Silver bronze with Fine Antique Brass Photo courtesy of Azzari, www.azzari.be Right: Coral inspiration Bottom: B8254 in Alupevt with Bright Chrome









B7005



B9303





Labyrinth Amalfine[™]

Shown in Silver Bronze with Fine Antique Brass.





B8254

WOVEN AMALFINETM

An Amalfine[™] version of our Woven leather, incredibly realistic and detailed. This design looks especially good in our Alupewt or Silver Bronze finish.

Shown in Silver Bronze with Fine Antique Brass.



P2765



D1182



DF1175



B1407







B2010

P2230



P6711






See website for more sizes







For further information and to view our collections visit www.turnstyledesigns.com

Woven Amalfine[™]





Shown here is P3520 in Black Bronze with Polished Brass

Photo courtesy of Neatsmith, www.neatsmith.co.uk

ROUGH CUT AMALFINE™

An old favourite and featured in some of the best interiors in the world. Inspired by a rough hewn timber, this design has been tempered to create a beautiful rippled textured effect. Available with a choice of complimentary hardware to match any chosen finish.

Shown in Silver Bronze with Fine Antique Brass.






P1099



X7000





For further information and to view our collections visit www.turnstyledesigns.com



See website for more sizes







Y116



P3512




P3155

For further information and to view our collections visit www.turnstyledesigns.com

Rough Cut Amalfine[™]

	See webs	te for more	e sizes
	-		÷
			÷
1161			
1161			
61			
161			
1999			
P3702			
200			



NORTON AMALFINE[™]

A large, bold design with a deeply grooved grip, creating a tactile feel, much like grabbing the handle of a motor bike from where the design and name was inspired. The design is set on our new Pipe door lever shaft and comes in four different Amalfine[™] finishes, as well as Solid Brass. Detailed with complimentary classically lined caps and collars, this design is both bold and robust, making the perfect statement piece.

Shown in Silver Bronze with Fine Antique Brass.







WIRE AMALFINETM

This industrial style design stands out for its coiled wire grip which is hand cast in Amalfine[™]. Inspired by a 1950s industrial lamp fitting that she came across in an antiques fair, Christina Roberts designed this to compliment the Industrial Chic trend in Interiors that continues from year to year. The handles are ergonomic and work well in most contemporary spaces, both commercial and residential.

Shown in Silver Bronze with Fine Antique Brass.



P2702





B1355



S1422





S1042





P3200

P2361




P6587





For further information and to view our collections visit www.turnstyledesigns.com





B1622

P2991

QA4935

P2991

		See website for more sizes
YF1166		
	j	
YF1166		
YF3200		
Y1166	•	
-	_	
Y1166	•	
Y3200	U	
B5440		
	Commission of the second	
P3036	P3710	
	P3555	
)		
÷		

P3170



FLUTE AMALFINE[™]

A simple, elegantly tapered grip, highlighted with a subtle decorative brass ring to co-ordinate with the body and rose. The natural taper of the lever, along with the ring, was also carried through into two cabinet knob designs which have recently been added to this range.

Shown in Silver Bronze with Fine Antique Brass.



DF4455





S5200

S3010



D3240




-

D4001

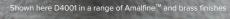






For further information and to view our collections visit www.turnstyledesigns.com





BARREL AMALFINETM

The mainstay of the Turnstyle Designs design collection, Barrel is available in all our materials and all finishes, Amalfine, Solid, Hammered and Leather, mix and match or co ordinate throughout.

Shown in Silver Bronze and Fine Antique Brass.







P2771



B1202





P4224



P2244



B2044







P1408

P3402









See website for more sizes







For further information and to view our collections visit www.turnstyledesigns.com

For further information and to view our collections visit www.turnstyledesigns.com

D9780

P5065

Barrel Amalfine[™]

	See website for more sizes
163	
7	
163	
092	
53 	
53	
92	
231	
P3546	
P3141	

TUBE AMALFINE™

Elegant and traditional, our Tube design lends itself perfectly to either our scalloped or classic rose options and has a subtly tapered end. The sleek Amalfine[™] grips are also available in our Bone finish, which is kept only for our smoother styles.

Shown in Silver Bronze with Fine Antique Brass.



DF3015



D1332







D7568

D1686

DF1328


DF1600



D9099



D8159










LEATHER

Shown here QL2004 in a range of our leather finishes with Fine Antique Brass









Our leather is sustainability sourced and produced from some of the finest tanneries in the world, in Tuscany, Italy. We use only the very best full grained, vegetable tanned, drum dyed, bridle or saddle leather, certified sourced from European origins. Tanned with natural vegetable tannins that have been used throughout the ages, producing the most durable and beautiful leather available.

Our extensive range of leather handles are hand stitched by our team of highly skilled leather craftswomen. Years of training is invested to produce the level of craftsmanship used to produce our leather hardware and between them they have over 22 years' experience. Have a look at our production videos on the website to learn more.

Leather like all natural materials will change with age, according to the situation, exposure to sunlight and usage, or lack of. The more you use it, the better it looks, the oils from your hands feed the leather and create a unique patina. Like an old handbag or briefcase the character of the leather gets richer with age.

HAND STITCHED

Our range of leather handles are available both stitched and bonded allowing for a greater choice. Our team are also trained in using different versions of leather and other materials for many of our custom projects.

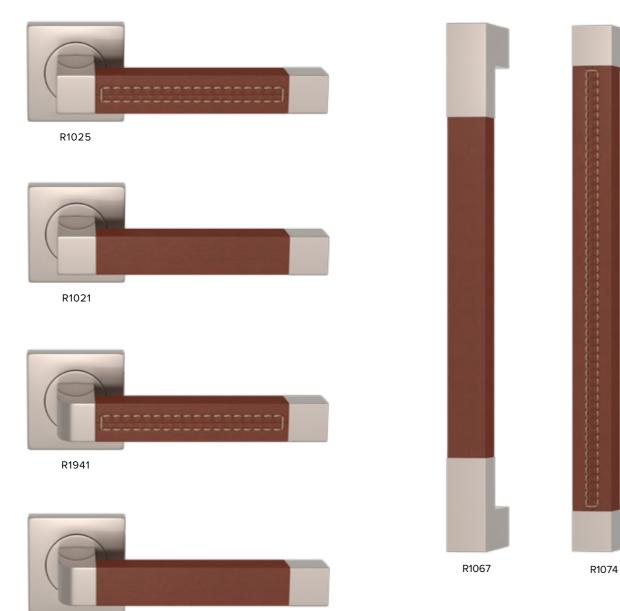
Read more about how you can personalise our leather handles on our Custom page.





SQUARE LEATHER

Contemporary square profile with edges hand polished for a softer grip. Available both Stitch In or Stitch Out, hand stitched in our Devon factory. All our leather handles are made from the finest Italian leather, the vegetable dying process means the colour runs deep throughout and is not just a surface finish.

Shown in Chestnut with Satin Nickel.















U1684

PU FA TW VP

For further information and to view our collections visit www.turnstyledesigns.com

R2030









R2233



		100	
_			

UP1684




BARREL LEATHER

STITCHED

Hand stitched leather is like beautiful penmanship, every stitch is made with skill and care by our team of expert finishers. Our luxury Italian leather makes for a beautiful canvas on which the threads sit and join every hand cut piece together around our popular Barrel shape.

Shown in Chestnut with Satin Nickel.





R3073




R1023









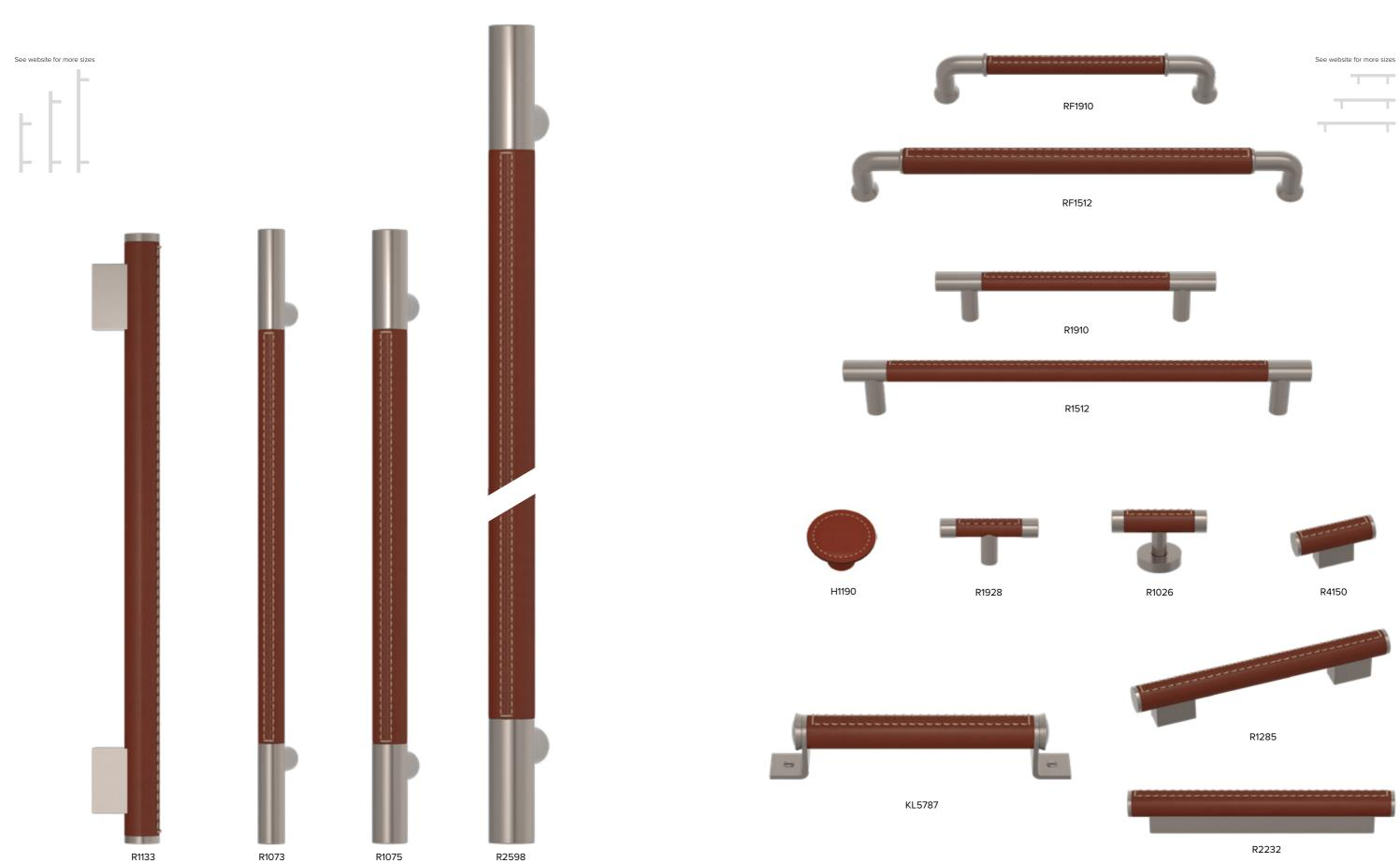
R4224







For further information and to view our collections visit www.turnstyledesigns.com





Shown here R1018 in Black Leather with Polished Nickel Photo courtesy of Gradans Hardware, Project - Harvard Hall, www.gradans.co.uk

BARREL LEATHER

Available in either our Stitch In design, hand stitched by our team of excellent leather craftswomen, or precision bonded with a barely visable join is our Barrel Leather collection. Recessed into the brass, each design is clean and sleek creating an overall beautiful finish and look for any interior.

Shown in Chestnut with Satin Nickel.






R3083




R1020



BL5060





R1913



BL5099




R4224

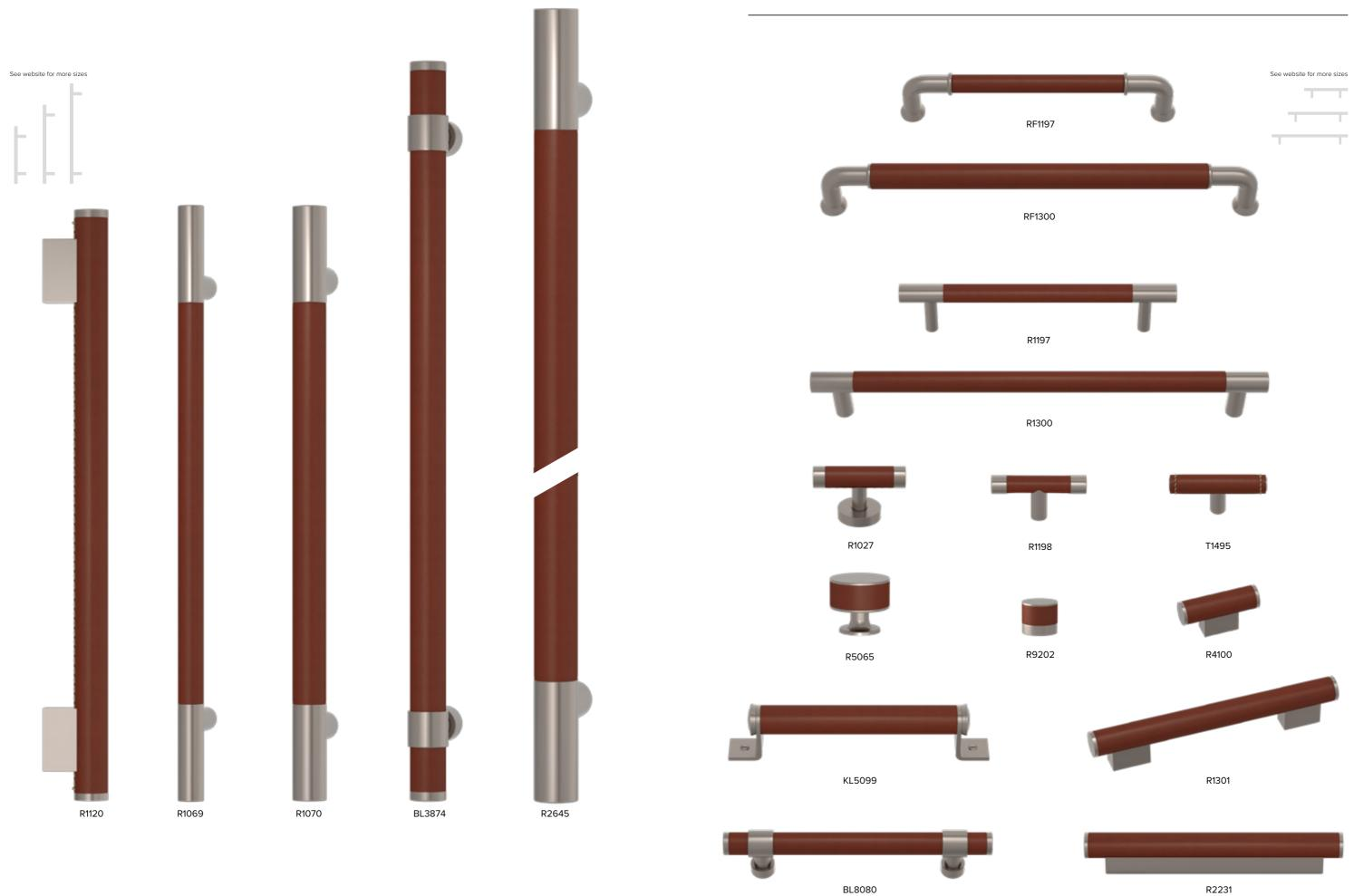


R2554

R2552








WOVEN LEATHER

Seamless woven leather tubes, bonded to a metal core and capped with brass. Luxury door hardware at its best.

Shown in Tobacco with Satin Nickel.



R2076



R2531














BONNEVILLE LEATHER


Designed by Christina Roberts, these large, bold designs were inspired by the classic British motorbikes of the 1950s, using the same Pipe shaft and caps, but with a smooth barrel grip, available in all of the Leather finishes, Solid Brass or Hammered Brass.





Bonneville has an impressive 75 different finish and material combinations, allowing for customisation on a very personalised level.

Shown in Chestnut with Satin Nickel.

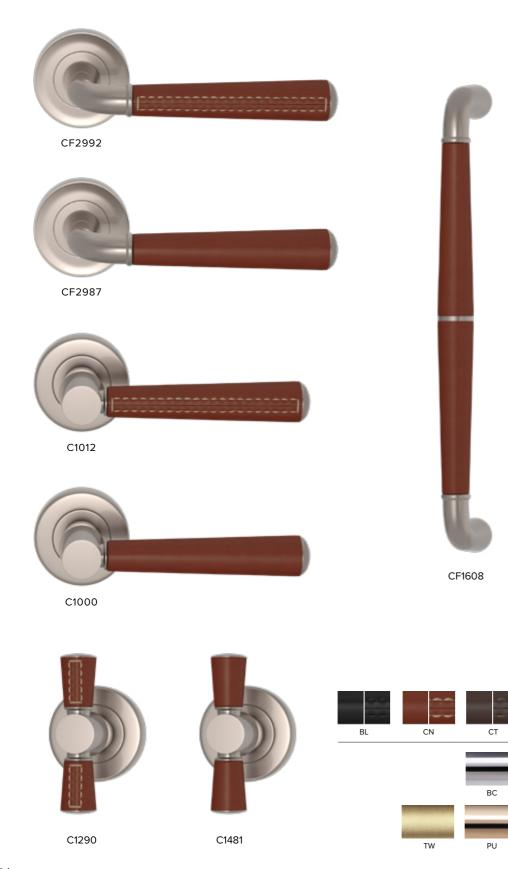


For further information and to view our collections visit www.turnstyledesigns.com

TUBE LEATHER

Perfectly finished slim tube grips dressed with hand stitched, Italian, bridle leather. Available in all our six signature leather finishes, in both Stitch in and Stitch out designs, all our hardware is made to last and comes with a lifetime guarantee.

Shown in Chestnut with Satin Nickel.





For further information and to view our collections visit www.turnstyledesigns.com

CF1611

GC

FA

TΑ


Shown here C1012 and S1422 in Chestnut Leather with Satin Nickel Photo courtesy of R.Bergersen, www.sogd.no

LEATHER FLUSH PULLS

These stunning flush pulls are designed to sit flush into any sliding door, creating clean and finished lines throughout any interior space. A modern and popular choice for space saving, we have taken our sliding door hardware to the next level by using a faux leather inlay to prevent marking from fingernails. Our faux leather options come in exact matches to our real leather colours.

Shown in Attache Cognac with Satin Nickel.









CUSTOM SOLUTIONS



MADE TO MEASURE

Our Made To Measure service was born from a growing need to provide bespoke sizing solutions for our clients. More than 35% of our business now comes from customisation.

We have a range of products available in custom lengths and these can be identified by our Made To Measure icon on the relevant products pages.

As well as custom lengths we also have a range of Multi Grip options which is unique to Turnstyle Designs.

What is a Multi Grip?

Multi Grip is a term we use here at Turnstyle Designs to describe our larger multiple grip sectioned pull handles. These can be used for larger or more frequently used doors or entrance doors to create a more substantial grip and statement. At present all our Recess Amalfine[™], Recess Leather, Solid and Hammered Brass pull handles are available as part of our Multi Grip range. Our current Multi Grip centre size options are 800mm, 1200mm and 1600mm.

To find out more, contact our sales team who will be happy to discuss any enquiries you may have.

+44 (0) 1271 325 325 | sales@turnstyledesigns.com























Shown here is a custom 'Made To Measure' S1197 in Bright Chrome Photo courtesy of Tom Howley Kicthens, Harrington Collection, www.tomhowley.co.uk



TAILOR MADE

Our Tailor Made service offers even more with complete custom options available to suit any interior.

Working with a myriad of materials, finishes and processes, our years of experience in design and production mean we are well equipped to solve most challenges thrown at us.


If you are not able to find something to suit your project in either of our catalogues or via the Modify process, we will happily discuss developing and manufacturing your vision from start to finish.

We have the capabilities and know-how to manufacture most types of door hardware, however complex, and have been the manufacturer of choice for some of the most prestigious and demanding clients in the world, including several superyacht builders. We understand the demands put on door and cabinet hardware and will ensure that your design not only looks amazing, but it is also built to last and function smoothly.

MODIFY

We offer modification and customisation options for clients, by using our existing stock components. This is a cost-effective way to enable a client to have a unique, bespoke design by modifying material, grips or finish and thereby benefiting from both price and delivery times.

Our customers are used to being able to put their own handwriting on most products they buy, from cars to suites and furniture, so why not architectural hardware? We offer a completely bespoke service where you can either take one of our existing designs and customise it by size, finish or even casting, or if you still can't find something that suits, work with us to create something completely unique for you. Our Modify service allows customers to take an existing product and specify exact custom lengths for cabinet D handles and door pulls, free issue their own leather or even stitch options, choose a specific metal finish – plated or patinated or have their own Amalfine[™] grip design cast and finished. This service uses stock parts to manufacture custom pieces which help speed up delivery and cut down costs.






























































WHERE TURNSTYLE

MEETS THE SEA

A significant amount of our business comes from the superyacht Industry. We have been working with yacht designers and builders for over 20 years and we thoroughly understand the industry.



Owners of superyachts commission the best yacht designers in the world to create imaginative and incredible interiors. Our marine department takes care of their every need, more than often working to create a large range of custom hardware for each boat. From ensuring the designers vision is realised to solving the practical issues of what is a very demanding environment, our team delivers highly complex projects time after time. The amount of repeat business we enjoy in this industry is testament to our quality and service.

From beautifully engineered solid brass Lux Latches to profiled fiddle rails, we can produce the full range of marine hardware in virtually any material and finish, made in England to the very highest standards. The only limitation is your imagination.










"After over 20 years in the marine industry, the design process and creativity involved in designing a super yacht is massively impressive. Our relationships with designers, yards and IOCs, built over many years, allow a glimpse into this environment which demands the best execution of their vision." Alex Foster, Senior Sales Manager

Page 152 & Left: Images courtesy of Mark Berryman Design, My Life Saga www.markberrymandesign.com Below Right/Below: Images courtesy of Alia Yachts, Al Waab







LATCHING HANDLES

Used extensively in the marine industry and on many of the superyachts we supply, these are simple, ingenious ways of keeping cabinets shut and secure. They are a perfect way to keep cupboards shut, smarter than magnetic or friction catches and much longer lasting.

Shown in a variety of designs in Satin Nickel, as well as Chestnut leather.



For further information and to view our collections visit www.turnstyledesigns.com

TA





OUR PARTNERS

Turnstyle Designs are proud winners of The Queens Award for International Trade, the most prestigious business award in the UK, with over 75% of our products being exported to over 30 countries we could only have done this with the support and hard work of our international partners and specialists.

We are privileged to work with a global network of the best door hardware specialist dealers and agents throughout the world. All of our dealers carry and display a comprehensive range of samples. Our partners are carefully vetted for suitability before receiving comprehensive Turnstyle product training to ensure they can deliver the service we expect and you deserve.









EXHIBITIONS

We exhibit in various countries around the world to test and introduce our new designs, meet our clients and demonstrate our quality. There is no better way to view such an extensive range of product than to see it in the flesh.



FOCUS/22









157



Image Credit Information

Tektura Wallcoverings www.tektura.com

Pg. 148 Shown P6702 in Sand with Fine Antique Brass Photo courtesy of Mauzart Interiors

> Pg. 148 Shown HS4100 in Polished Nickel Photo courtesy of Hummingbird Design

Pg. 148 Shown SF1197 in Satin Brass Waxed Photo courtesy of Philipp Griesmer Photography

Pg. 148 Shown P1079 in Silver Bronze with Polished Nickel Photo courtesy of Neatsmith and Charlie B Photography

> Pg. 148 Shown SF1805 in Matt Black Chrome Photo courtesy of Harvey Jones and Laura Marin

Pg. 149 Shown U1189 in Black Leather with Fine Antique Brass Photo courtesy of Camilla Bellord

Pg. 149 Shown P3170 in Silver Bronze with Fine Antique Brass Photo courtesy of Tom Howley

Pg. 149 Shown R2076 in Tobacco Leather with Vintage Patina Photo courtesy of Atelier Normads and Ann Holzbauer

Pg. 149 Shown P3030 in Alupewt with Bright Chrome
Photo courtesy of Habitus Concept

Pg. 149 Shown R1197 in Chestnut Leather with Bright Chrome Photo courtesy of Davenport Kitchens

Pg. 149 Shown P3555 in Black Bronze with Vintage Nickel Photo courtesy of Kimberley Harrison Interiors and Kathryn MacDonald Photography

Head Office

Turnstyle Designs Baron Way Roundswell Business Park Barnstaple, EX31 3TB England +44(0) 1271 325 325 | sales@turnstyledesigns.com

US Office

41R State Street Suite 102, Bristol Rhode Island, 02809 United States of America +1 877 288 4642 | +1 401 297 0424 | us-support@turnstyledesigns.com



+44(0) 1271 325 325 | +1 877 288 4642 sales@turnstyledesigns.com

TURNSTYLEDESIGNS.COM