



ECHO

Echo was inspired by the central hub of any kitchen, the cooker.

Christina has created an edge pull which aims to support the look and feel of a British classic, the Range cooker. The Range is known for its strong, timeless industrial qualities and she wanted to create hardware which embodies the strength and reliability, while ensuing a sophisticated look. The most important aspect of the design was to have a deeper leading edge than others on the market, to create a stronger line and distinctive feel.

For balance, she gently rounded and broadened the front section creating a rolled edge, helping to lighten and soften the overall design. Christina has produced a design that is ultimately easy to grab when needed. This heavy weighted statement piece compliments the more serious kitchen but can be used throughout interior projects.

The Echo is available hand hammered, adding a further dimension and texture to the design. With nine different solid metal finishes and six hammered finishes, these pulls will stand out in any project.

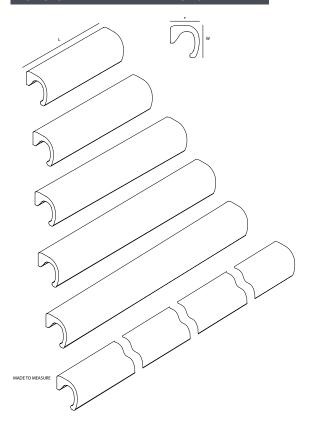
Our living finishes are designed to change and develop over time and with use. This aging process can transform the finish and intensify the look. Brass components are polished and then treated using several different techniques to change the surface, either by accelerated aging, as with Vintage and Burnished finishes, or brushing as with our Satin Brass.

We offer five standard sizes, 50mm, 100mm, 150mm, 200mm and 300mm. However, to allow further customisation we are now offering a 'made to measure' service up to 1 metre.






ECHO CABINET HANDLE - S1101




NAME	CODE	LENGTH	DIMENSIONS (I FIXING CENTRES		WIDTH
ECHO CABINET PULL - 50mm	S1101	50	32	27	30
ECHO CABINET PULL - 100mm	S1101	100	64	27	30
ECHO CABINET PULL - 150mm	S1101	150	128	27	30
ECHO CABINET PULL - 200mm	S1101	200	160	27	30
ECHO CABINET PULL - 300mm	S1101	300	256	27	30
MADE TO MEASURE*	-	51-1000	-	27	30

^{• 5} stock lengths

METAL FINISHES





HORIZONTAL INSTALL



VERTICAL INSTALL



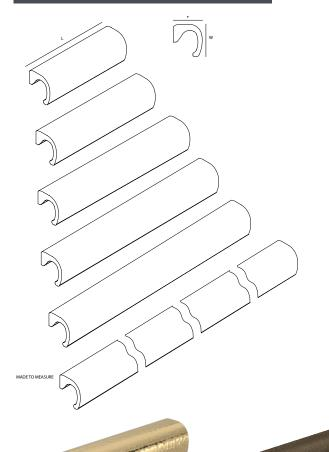




^{*}Made to measure service from 51 to 1000mm. Contact sales@turnstyledesigns.com for further details.

SOLID HAMMERED


ECHO CABINET HANDLE - HS1101



NAME	CODE	LENGTH	DIMENSIONS (I FIXING CENTRES		WIDTH
ECHO CABINET PULL - 50mm	HS1101	50	32	27	30
ECHO CABINET PULL - 100mm	HS1101	100	64	27	30
ECHO CABINET PULL - 150mm	HS1101	150	128	27	30
ECHO CABINET PULL - 200mm	HS1101	200	160	27	30
ECHO CABINET PULL - 300mm	HS1101	300	256	27	30
MADE TO MEASURE*	-	51-1000	-	27	30

• 5 stock lengths

SOLID HAMMERED FINISHES









HORIZONTAL INSTALL



VERTICAL INSTALL





MADE TO MEASURE SERVICE AVAILABLE

^{*}Made to measure service from 51 to 1000mm. Contact sales@turnstyledesigns.com for further details.