

PULL HANDLE FIXING OPTIONS


BOLT FIX - Timber or Glass doors. A single pull handle on one face of the door only, often specified with a push (or finger) plate on the opposing face. Also commonly used on wardrobe doors.

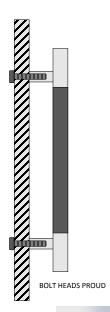
For glass door applications consider the S7555 decorative cap to cover the head of the fastener.

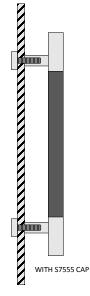


M10 x 50mm pan head bolts












S7555 decorative cap option for covering M10 fastener head



FACE FIX – Timber doors only, minimum door thickness of 30mm required. A single pull handle on one face of the door only; no fasteners visible on opposing face of door.



Supplied with Threaded inserts for timber and M10 face fix spindles 50mm pan head bolts



BACK TO BACK - Timber or Glass doors. A pair of pull handles, one on each face of the door. It is essential the door type (timber or glass) is specified when ordering.

