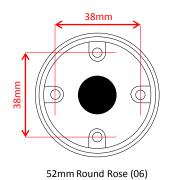
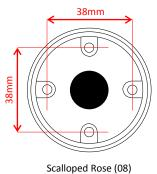
THROUGH BOLT FIXING CENTRE DIMENSIONS

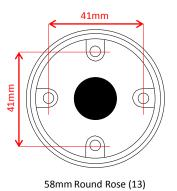
Turnstyle lever on rose sets are supplied with bolt through fixings to provide a secure fixing method (with the exception of the classic rose). As standard, lever handles are configured for horizontal and vertical bolt thru configurations. Scandinavian configuration can also be supplied but this must be specified at time of order.

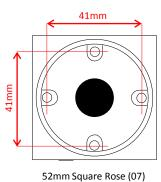
Euro profile cylinder escutcheons are also designed to be fitted with through bolts (horizontal configuration).

PASSAGE LEVER HANDLE SETS *









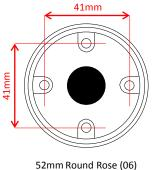
 $The following \ lever \ handles \ have \ 41mm \ bolt \ through \ centres \ when \ mounted \ on \ 52mm \ Round \ (06) \ or \ Scalloped \ (08) \ roses-part \ for \ for$

Recess Leather / Recess Shell / Solid / Solid Hammered SKI

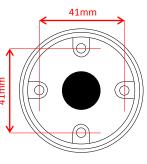
SQUARE Recess Leather / Solid / Solid Hammered

LARGE BARREL Recess Leather BRIDGE Solid / Solid Hammered

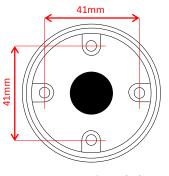
PUSH BUTTON PRIVACY LEVER HANDLE SETS



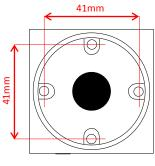




Scalloped Rose (08)

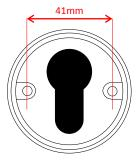


58mm Round Rose (13)

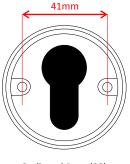


52mm Square Rose (07)

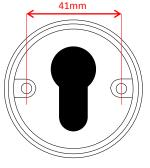
EURO PROFILE CYLINDER ESCUTCHEONS



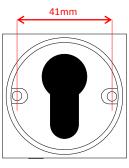
52mm Round Rose (06)



Scalloped Rose (08)



58mm Round Rose (13)



52mm Square Rose (07)